www.cpfgc.com

Country Pond Fish & Game Club - Newton, NH

Established 1903

Volume 23-05



Ongoing & Upcoming Events

(Unless otherwise indicated, all events and activities are Open to the Public)

MAY CALENDAR



May 2023

Indoor Work Parties

Mondays, 18:00



Indoor Archery League

(CPF&G Club Members Only) Tuesdays thru April, 18:00



Airgun Challenge

(CPFGC Members Only) Tuesdays thru April, 18:00



Trap Shooting

Saturdays, 13:00 Sundays, 09:00



"Ladies Only" NRA Basic Pistol Shooting Course

Saturday, 22 April, 08:00



Country Pond Amateur Radio Group

Monday, 24 April, 18:30



Steel "Practice Plates" Shoot

(CPF&G Club Members Only) Tuesday, 25 April, 17:00



Centerfire Pin Shoot

Thursday, 27 April 19:00



ATA 100-Bird Trap Marathon

Saturday, 29 April 09:00



Spaghetti Dinner

Saturday, 29 April 17:00

Rockingham County Trap League

starts Wednesday, 3 May, 17:00



3-Gun Action Shooting

Saturday, 29 April, 12:00 thru Sunday, 30 April, 18:00



Board of Directors Meeting

Thursday, 4 May 19:00



All Hands Work Party "Spring Cleaning"

Saturday, 6 May, 08:00



Airgun Metallic Silhouettes

Saturday, 6 May, 10:00



Steel Plate Shoot

Sunday, 7 May, 09:00



Steel "Practice Plates" Shoot

(CPF&G Club Members Only) Tuesday, 9 May, 17:00



Centerfire Pin Shoot

Thursday, 11 May 19:00



New Member Orientation

Sunday, 14 May, 10:00 (by appointment only)



Amateur Radio License Exams

Tuesday, 16 May, 19:00



RANGE CLOSURES

are listed on the website

"Coming Events" page

SHOOTING ON A CLOSED RANGE IS A SERIOUS SAFETY VIOLATION.
THERE WILL BE CONSEQUENCES.

MEMBERS ARE RESPONSIBLE FOR KNOWING WHEN RANGES ARE CLOSED



New Members

One new Member, one new Junior Member, and one returning Member were voted into the Club at the April Meeting.

<u>MEMBER</u>	<u>SPONSOR</u>
Xavier Hartford- #J008	. Gary Hartford
David Trent - #4448	Aaron Stuart
Alan Grant - #5264	Aaron Stuart

We hope you enjoy Country Pond Fish & Game Club. We're looking forward to getting to know you on the ranges and at our events. Be safe and have fun.

Sunday, 30 April



Setup & Staff Shoot - Saturday, 29 April, 1200

Main Match - Sunday, 30 April Squad #1 - 0900 Squad #2 - 1130 Squad #3 - 1400

3-Gun Action Shooting

Advance Registration

https://practiscore.com/cpfgc-3-gun-23-1/register







For more information, email <u>3-gun@cpfgc.com</u> or go to http://www.cpfgc.com/3gun.html and http://www.cpfgc.com/3gun_how.html

Who is John Galt?



Spaghetti Dinner

Saturday, 29 April 5:00PM - 6:30PM

These dinners are Open to the Public

Spaghetti, Meatballs, Sausage, Bread, Garden Salad, Dessert, and Coffee Rdults: \$10.00 Children 10 and under: \$5.00

For more Information contact Sharon Theobald at 978-374-8061 or spaghetti@cpfgc.com

CENTERFIRE PIN SHOOTS




For more information, email pins@cpfgc.com

2023 SCHEDULE Thursdays, 19:00, Indoors

12 JAN 26 JAN 9 FFB **23 FEB** 9 MAR **23 MAR 27 APR 13 APR** 11 MAY **25 MAY** 8 JUN **22 JUN 13 JUL 27 JUL 10 AUG 24 AUG** 14 SEP **28 SEP** 12 OCT **26 OCT** 9 NOV **28 DEC**

CPFGC Members: \$5.00 Nonmembers: \$10.00





Memorial Day ~ 29 May

2023 CPFGC Training Courses



"Ladies Only" NRA Basic Pistol 22 April & 27 May

http://www.cpfgc.com/forms/app_nra_ladies_pistol.pdf

THESE COURSES ARE OPEN TO THE PUBLIC

For more information, contact

Paul Gilberti - 603-426-2025 - training@cpfgc.com

Free Coke Machine

Vintage, unique, one of a kind Coke machine. Comes with one key, maybe two, if we can find it again. Similar to Al Capone's vault, it may contain valuable treasure in the shape of ancient soda cans. Must be removed prior to the May Work Party.



STEEL PRACTICE PLATES



2nd & 4th Tuesdays April thru September

Setup: 16:30 - 17:00 Shoot from 17:00 'til dusk

THESE SHOOTS ARE RESTRICTED TO CPFGC MEMBERS AND INVITED GUESTS ONLY

For more details, contact Jim Lacefield at plates@cpfqc.com

Trap Shooting



Saturdays 13:00

Sundays 09:00

\$3.50 per round or \$30.00 for a 10-round card

THE TRAP RANGE IS CLOSED TO OTHER ACTIVITIES

DURING THESE SESSIONS

For more information, email trap@cpfgc.com

CALL FOR VOLUNTEERS

COUNTRY POND FISH & GAME CLUB IS AN **ALL-VOLUNTEER**ORGANIZATION. THERE ARE MANY ONGOING TASKS NEEDED TO
KEEP THE CLUB RUNNING.

FOR YEARS, THE SAME SMALL GROUP OF VOLUNTEERS HAS BEEN DOING 95% OF THE WORK AROUND THE CLUB (AND EVEN THAT SMALL GROUP IS GETTING SMALLER).

IT'S TIME FOR SOME OF THE REST OF YOU TO STEP UP AND HELP OUT. IF NO ONE VOLUNTEERS, NOTHING WILL GET DONE.

MONTHLY MEMBERS MEETING

18 May

Your attendance would be appreciated

Do you have the WILL to fight for your rights?

Rights Organizations

"A well regulated militia, being necessary to the security of a free state, the right of the people to keep and bear arms, shall not be infringed."

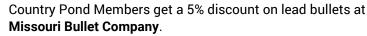
- United States Constitution - Amendment II - ratified 1791

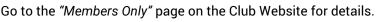
	American Sheepdog	http://americansheepdog.com/Forum/
	Citizens Committee for the Right to Keep and Be	ar Armshttp://www.ccrkba.org/
	Gun Owner's Action League (MA)	
	Gun Owners of America	http://www.gunowners.org/
	Gun Owners of New Hampshire	<u>http://www.gonh.org/</u>
	Jews for the Preservation of Firearms Ownership	<u>http://www.jpfo.org/</u>
	Maine Gun Owners Assoc	http://www.mgoa.com/
	National Association for Gun Rights	http://www.nationalgunrights.org/
	National Rifle Association	http://home.nra.org/
	National Shooting Sports Foundation	http://www.nssf.org/
	New Hampshire Firearms Coalition	http://www.nhfc-ontarget.org/
	Pink Pistols	http://www.pinkpistols.org/
	Second Amendment Foundation	http://www.saf.org/
	USA Carry	http://www.usacarry.com/
	Women Against Gun Control	
ı		

These organizations are fighting the good fight. Even if you're doing the same on your own, it's time for you to join one or more of these.

The Fascists that have taken over Washington DC are destroying your rights. This isn't something they might do someday - *they're doing it right now!*

DISCOUNT BULLETS









Weekly Work Parties

Work parties are held at the Club on Monday evenings every week, from 18:00 to 20:00. Tasks include a myriad of small indoor jobs that constantly crop up. All Club Members are cordially invited to participate.



As an NRA affiliated club, it is important for us to support the National Rifle Association. By joining the NRA through CPF&G Club, \$5 of the annual fee, or \$10 of the 3-yr membership fee, is paid back to our club. To join, go to http://membership.nrahq.org/default.asp?campaignid=XC004701 or email nrahq.org/default.asp?campaignid=XC004701 or email nrahq.org/default.asp?campaignid=XC004701 or email

Four Pistol Reload Methods & Nine Magazine Tips

by Ben Findley Posted on Ammoland, 13 March 2023

Can you do it? Can you hold two magazines in one hand and perform a solid Tactical Reload without dropping one or both of them?



Even for trained shooters it is difficult to do and when you add the stress factor it gets very difficult. But, you're only betting your life on it, right?

Well, you'd better know the best methods of reloading your gun in a deadly-force gunfight and make some key decisions. It is critical to reload your handgun using the best method for getting your gun recharged with fresh rounds in your gun and do it quickly. I want to focus here on only semi-automatic pistol reloads to keep my thoughts focused. What follows are my four major pistol reloads and nine magazine (mag) tips to help you shoot faster and survive longer.

Some shooters prefer one pistol reload method over others, so these are my opinions and understandings. There are several factors that influence a safe and effective reload, like the type of gun you are using, the capacity of the particular mag, your motor skills and dexterity, training, and situational factors.

Do your own research and decide for yourself, but pray you will not have to shoot all rounds in your mag and shoot to slide lock in an actual deadly-force encounter. Here are four types of pistol reloads and some suggested mag tips to consider.

FOUR MAJOR PISTOL RELOAD METHODS

- 1. EMERGENCY RELOAD (ER)
- 2. SPEED RELOAD (SR)
- 3. TACTICAL RELOAD (TR)
- 4. RELOAD WITH RETENTION (RR)

EMERGENCY RELOAD (ER) (Slide-Lock Reload)



You perform an ER when the pistol's slide is locked back, all rounds have been fired from the mag and chamber, and the gun runs out of ammo. There is NOT a round left in the chamber and the gun and mag are empty. An ER can also be done when there is a malfunction or stoppage emergency. Recognize that most properly operating semi-auto pistol slides will lock back to the rear after the last round is fired and the mag is empty and must be loaded again. So, you press the mag release to release the empty mag, insert the new fully-loaded mag by

placing your index finger of your support hand on the front of the mag to guide it, and then release the slide forward. These steps are very similar to the SR steps that follow.

SPEED RELOAD (SR)

You can do an SR when the mag is NOT empty, the slide is forward and not locked back, and the gun is in battery with a round in the chamber. The partially-spent mag is released from the gun and allowed to fall to the ground and a new fully-loaded mag is placed into the gun. The purpose of an SR is to keep your pistol completely loaded to full capacity and quickly recharge it during a dangerous encounter, when you have a quick chance in the gunfight to do so. It is done when you have a temporary calm interval, lull, or lack of activity or movement. Your gun is still in battery or loaded.

Remember, this can be done when you have the time to SAFELY and QUICKLY reload, even when the threat or danger level is very imminent. BE CAREFUL with the SR.

Some question whether or not you should do an SR dropping the partially-loaded mag to the ground. With the SR, during the Iull you need to get your gun loaded with as much ammo as you can and back in use very quickly, because your life may directly depend on it. This varies a lot by the situation, gun model, number of bad guys/gals, standard mag capacity, threat level, etc. When you do your SR, it's your decision if the partially-spent magazine falls to the ground to save you some time fumbling with it.

(Continued on page 7)

Four Pistol Reload Methods & Nine Magazine Tips

(Continued from page 6)

SPEED RELOAD STEPS:

- 1) Press the mag release with your strong-hand thumb to eject the partially empty mag to the ground; Keep the gun high center chest (high ready position) near your chin to concurrently scan for threats, improve peripheral vision, and see the target quicker. In an SR, an advantage is that the gun is still in battery and loaded with a round in the chamber, so you do not have to rack the slide and there is less manipulation. The disadvantage is that you have ejected a mag with rounds in it to the ground.
- 2) A split second before your strong-hand thumb presses the mag release to release the mag to the ground, your support hand should have grabbed and started pulling out a new fully-loaded mag from where it is stowed. You should index your strong arm's elbow inward into the bottom of your rib cage while angling the gun in your strong hand upwards. At the same time, your strong-hand thumb should move to the mag release button.
- 3) Place your index finger straight alongside the front strap of the mag to guide it when you get the full mag and insert it into the mag well. The tip of your support-hand index finger should touch the top round in the mag. Place the back of the mag into the mag well directly to the rear against the backstrap and with the rounds in the mag bullet-end facing forward toward the target.
- 4) Quickly move your support hand up in position to quickly rack the slide rearward to chamber a round from the new full mag.

TACTICAL RELOAD (TR)

When there is a round in the chamber and you have a partially-

spent mag during a break or lull in the action, it may be necessary for you to catch your breath and refresh your partially-filled mag with a fully-filled one for the action that follows. You want to retain and keep on your person the mag with the few rounds left in it that you are ejecting, while quickly inserting a new fully-loaded magazine, during the break in action. Try to get to cover first if possible and do the reload behind cover.

The shooter gets a new mag with his support hand, moves it toward the gun, releases the mag in the gun to the support hand where it is held at the same time the new mag is inserted into the mag well. The shooter has two mags in his support hand at the same time.

BE CAREFUL! Dexterity and fine motor skills are involved.

The partially-spent mag is stored in the pocket or elsewhere. There are different options for where to put the new mag, like between your two middle fingers or between your fourth finger and pinky finger. It's a personal preference and you must consistently practice whichever one you choose. Remember, you do NOT want the ejected mag to go to the ground so it will be readily available later. DO NOT drop one or both mags or fumble with them. Practice helps. The major advantage of the Tactical Reload is that you have a few extra rounds or so already in the partially-empty mag for later and have a fullyloaded mag immediately. The major disadvantage is that it requires fine motor skills and dexterity to satisfactorily do it.

TACTICAL RELOAD STEPS:

1) Grasp the new full mag from your pouch or pocket FIRST with your support-hand thumb and index finger and move it toward your gun's mag well.

- 2) Eject the partially-empty mag into your support-hand fingers that are together to form a pocket to catch the ejected mag. DO NOT eject the mag to the ground. Put the mag between your two middle fingers OR your fourth and pinky finger. You should decide your technique before an encounter, so practice each and decide for yourself which works for you. You must be able to effectively manipulate two mags in your support hand at the same time. Be sure and keep the gun in your high center-chest area near your chin when doing manipulations to better scan for threats and see the target quicker. Also, index your strong arm's elbow inward into the bottom of your rib cage while the gun in your strong hand is angled upwards.
- 3) Insert the new mag held by your support hand's thumb and index finger into the mag well. Use your support hand's index finger extended straight alongside the front of the new mag to index and guide it and insert it into the mag well. Be sure the tip of your support-hand index finger touches the top round in the mag.
- 4) Store the partially-loaded mag that you removed from the gun somewhere on your person. The gun will still be in battery and loaded, so there is no need to rack the slide rearward to chamber a round.

RELOAD WITH RETENTION (RR)

With the RR, you first release the partially-loaded mag into your support hand, stow it in your pocket (NOT onto the ground), then get a fully-loaded mag from your pouch, and place it in the gun, with rounds still in the magazine, one round in the chamber, and from a tight, close high-ready retention

(Continued on page 8)

Four Pistol Reload Methods & Nine Magazine Tips

(Continued from page 7)

position. This is a more basic and efficient reload method than some of the others and is preferred by many shooters, since there are less manipulations and only one hand (support hand) is used. It is intended to be used when the bad guy/gal's action has stopped. I prefer the RR Method myself.

RELOAD WITH RETENTION STEPS:

- 1) Eject the partially-loaded mag in the gun into your support hand;
- 2) Stow it in your pocket or appropriate place on your body with the support hand;
- 3) Grasp the new fully-loaded mag from its mag pouch with your support hand; and
- 4) Insert the new mag into the gun's mag well with your support hand.

NINE MAG TIPS

- 1) When you grab or acquire a mag from the pouch or insert it into a mag well, always index and guide it into place by extending your support-hand index finger on the front strap of the mag;
- 2) Always safely keep the gun's muzzle pointed downrange or slightly up to the air on your right side, while grabbing the mag from the pouch and performing the reload:
- 3) Hold the gun up high in the chest or chin area (high retention position) with arms in close to the body during reloads and mag changes;
- 4) Label your mags by priority (1, 2, 3, 4), so you will know which ones are the reliable ones and your frequency and order of use;
- 5) Ensure the mags always face the same direction in your mag pouch, so you can grab them and insert them correctly and quickly in the gun.



- (I like to face the bullet-end of my rounds in the mag towards the front);
- 6) Rotate and shoot your various mags often (especially carry ones) to ensure they function well (*I try to change my carry mag springs once a year or so*);
- 7) Never place EMPTY mags back in the mag pouch so you can expect the mag you reach for to be loaded; some say put ONLY fully-loaded mags in the pouch, while others say put the partially-loaded mags in your pocket or in another pouch or at the back position of a double-mag pouch (your call);
- 8) Divide your mags into two categories: Practice Mags and Personal Protection-Carry or Home

Defense use, based on their reliability and length of use;

9) Have at least four mags per gun, since they are easily damaged, are perishable, and will not last forever; your purpose and use for the gun influence the number of mags you should own.
(Don't Delay, Order Extra Mags)

CONTINUED SUCCESS & SAFETY FIRST, ALWAYS!

Photos by author.

Note: This personal opinion article is meant for general information & educational purposes only and the author strongly recommends that you seek counsel from an attorney for legal advice and a certified weapons trainer for proper guidance about shooting & using YOUR firearms, self-defense and concealed carry. It should not be relied upon as accurate for all shooters & the author assumes no responsibility for anyone's use of the information and shall not be liable for any improper or incorrect use of the information or any damages or injuries incurred whatsoever.

About Col Ben Findley

"Col Ben" is retired with 30 years service in the U.S. Air Force, with joint services Special Ops duty and training, and is Air Force qualified as "Expert" in small arms. Ben is an experienced NRA-Certified Pistol Instructor, NRA Range Safety Officer, and FL Concealed Carry License Instructor.





THESE SHOOTS ARE OPEN TO THE PUBLIC

Clubhouse Main Hall, 10:00 - 13:00

Every Month
FIRST AND THIRD SATURDAYS

For more details, go to http://www.cpfgc.com/airgun.html
or email airguns@cpfgc.com

100 TARGET TRAP MARATHON



Saturday, 29 April

Singles * Doubles * Handicaps
Targets: \$18 per 100 \$5 - ATA and NHTA fees

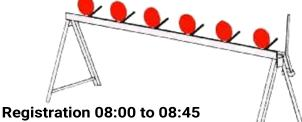
THIS MATCHE IS OPEN TO THE PUBLIC

For more information, contact John Cannillo at trap@cpfqc.com

STEEL PLATES

2023 SCHEDULE SUNDAYS, 09:00

8 JAN 5 FEB 5 MAR 2 APR 7 MAY 4 JUN 16 JUL 6 AUG 17 SEP 22 OCT 19 NOV 3 DEC



Registration 08:00 to 08:45

Mandatory Safety Meeting: 08:50

Match: 09:00 to 14:00

THESE MATCHES ARE OPEN TO THE PUBLIC

Results and detailed rules and procedures are posted at http://www.cpfgc.com/plates.html
For more details, email plates@cpfgc.com

"Spring Cleaning" Work Party

6 May 2023 08:00 to 16:00 Rain or Shine!

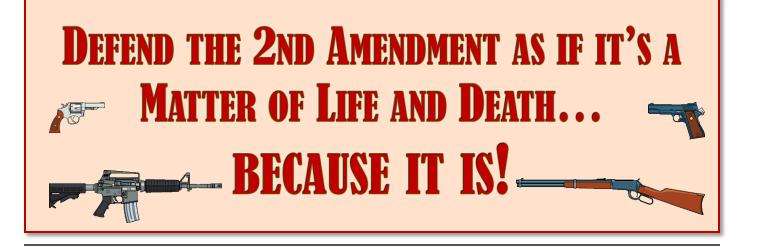
- Clean up Front of Building
- Repair Outdoor Range Berms
- Clean up Leaves and Debris
- Clean up Outdoor Range
- Prune Trees near Buildings & Roadways
- Build Target Frames
- Clean Gutters & Drains
- Most importantly:
 - ♦ Have FUN!
 - **♦** Enjoy Good Times with other Members!
 - ♦ Pizza Party for Lunch!

For more information, contact

Jim Nishina ~ work@cpfgc.com ~ 603-793-0038




Free Lunch!







Politics & Legislation





The sheer enormity of political corruption in this country is far too disgusting to be talked about here; try the mainstream media if that's what you're looking for.

~ May Birthdays ~

Frank Serreti	1
Saumyendra Singh	1
Thomas Champy	2
Eugene Marston	
Barbara Stilwell	2
Robert Ouellette	2
Thaddeus Misiaszek	3
Brian Williams	3
Kevin Winship	3
Jake Ducharme	4
Sophia L Duphily	4
Wendell Russell	5
Christopher S DiMaio	5
Jon Gore	5
Marguerite Hanson	6
Gregory J Taillon	6
Jesse Reid	
Dane Markley	7
Bryan Doty	7
Peter Eaton	9
George Nolan	9
Arthur Redden	9
Eric Hildebrandt	10
Thomas A Dunphy	11
James Ostertag	11
Jamie Lawrence Forcino	11
Rene Conti	12
John Clemons	
Michael Weand	13
Norman Gaulin	14

JIM NISNINA	14
Morris Williams	1 !
Richard Skowronski	1 !
Robert Hunt	1 !
Michael P Dryver	. 1
Joseph Graham	16
Andrew Hutress	16
Nicholas LeBoeuf	16
Steve Sousa	17
Craig Walker	17
Kevin Rennick	. 19
Craig Lavallee	. 19
Daniel Goodwin	19
Luke Toker	
Kenneth E Schulz	. 20
H James Unger	. 20
Ian S Chamberlain	
Renee LeBlanc	. 20
Matthew Paul Michel	. 20
Stephen J Safos	2
Michael S Gursky	22
David Kenepp	22
Jack LaFord	22
Barry Sheppard	. 23
Roger Nowak	
Frederick Sweetsir	
Jack Howarth	24
Michael A Dryver	24
Carmine Scoppettuolo	24



Debra Lesynski	25
Dennis R Cornell	26
Dan Karapanagiotis	26
James Stepanian	26
Edward A Campbell	26
Herman Ocasio	
Jeanette M Ligouri	26
Edward J Wallace	
John Giordano	
Steven Kiarsis	27
Allan C Buck	27
Richard C Little	28
Wayne Besaw	29
Gary Castiglione	29
Michael "Jake" Kennedy	30
Jill Hooper	30
Ryan P Call	30
Douglas Meteisis	31
Richard Bean	31
Brian Berard	31
Privas Pagara	21



Rockingham County Trap League

Arthur Statezni.....



Wednesdays, 1700, 3 May thru 28 June

The Rockingham County Trap League is composed of four teams:

Country Pond Fish & Game Club, Newton, NH Exeter Sportsman's Club, Exeter, NH Hampton Rod & Gun Club, N Hampton, NH Stateline Field & Stream Club, E Kingston, NH For more information, contact John Cannillo at 603-479-7120 or trap-lg@cpfgc.com

Country Pond Amateur Radio Group



Monthly Meetings
Last Monday of the month, 18:30 in the Clubhouse Main Hall
Anyone interested in Amateur Radio is welcome
THIS GROUP IS OPEN TO THE PUBLIC

Go to http://www.cpfgc.com/radio.html for more information, or contact radio@cpfgc.com

The *Trigger Times* is the official newsletter of Country Pond Fish & Game Club, Inc., 82 Pond St, Newton, NH 03858, and is published monthly.

Editor: John Carr

Comments, questions, or suggestions should be submitted to: newsletter@cpfqc.com



POLICE YOUR BRASS!

Don't be a slob Get with the program!

CPFGC Firearms Sales



PURCHASES THROUGH THE CLUB FFL ARE LIMITED TO

FIREARMS ONLY

Purchases: Cost + 5% + shipping Firearms Transfers: \$20

THIS SERVICE IS FOR CPFGC MEMBERS ONLY

Firearms transfers and pickups are by appointment only. Contact **Samy Singh** at **860-834-1883** or samyonix@yahoo.com

To order firearms through the Club's FFL, Club Members should contact **Jeff Gersbach** at igersbach@gmail.com

Club Members may also order firearms themselves, to be delivered to the Club, but must send an email to **Samy Singh** at samyonix@yahoo.com with the delivery date, so that he can plan to be at the club to sign for the delivery. Failure to do this will result in the package automatically being shipped back and the club will not be responsible for shipping charges.

Who ya gonna call?

CPFGC Contacts

Downstairs Hall and Indoor Range	603-382-0062
Answering Machine	603-382-5681

Answering Machine	- Nange	
Executive Board		
Paul Gilberti - President	603-426-2025	president@cptgc.com
Samy Singh - VP	860-834-1883	vicepres@cptgc.com
Jeanette Ligouri - Secretary	y603-489-9575	secretary@cptgc.com
Chris Annantuonio - Treasi Directors	508-369-0473	treasurer@cptgc.com
#1 - Rob Lucas	603-365-0624	director1@cnfac.com
#2 - Andy Deardorff	603-382-3434	director2@cpfqc.com
#3 - Gerry Nowlan	978-971-1206	director3@cpfgc.com
#4 - Ron MacLeod	603-382-6671	director4@cpfgc.com
#5 - Jeff Gersbach	603-382-3312	director5@gmail.com
Security Officer Andy Deardorff		
•	UUJ-JUZ-J4J4	<u>Security@cpigo.com</u>
Range Officers Andy Deardorff (Chief RO)		
	ımber of Official Club Ra	
	t at http://www.cpfgc.com	m/contacts.html#RO
Airgun Events Samy Singh	860-834-1883	airguns@cpfgc.com
Amateur Radio Grou		
Dan Goodwin	603-548-4287	
Ammo & Component	603-362-4829	ammo-order@cpfgc.com
Archery League Richard Tuite		
Budget Committee		
Chris Annantuonio	508-369-0473	budget@cpfgc.com
Chili Cookoff		
Alan Carrier	978-430-3980	chili@cpfgc.com
Chowderfest		
Tom Cronin	603-560-2024	chowder@cpfgc.com
Club Merchandise David Hyde	603-382-0179n	nerchandise@cpfgc.com
CMD (Civilian Marken	anchin Program)	
Duane Brown	978-317-2811	cmp@cpfgc.com
Facilities Manager Ron MacLeod	603_382_6671	rifle_la@enfac.com
FFL Transfers & Info		
Samy Singh	860-834-1883	ffl@cpfgc.com
Firearms Orders (CP) Jeff Gersbach(No	F&G Club Members C	Only)
Firearms Instruction		
Paul Gilberti	603-426-2025	training@cpfgc.com
Hall Rentals Ron MacLeod	603-382-6671	rifle-lg@cpfgc.com
Hunter Education Paul Gilberti	603-426-2025	<u>hunter-ed@cpfgc.com</u>
Ice Fishing Derby		
Jim Nishina	603-793-0038	<u>icefish@cpfgc.com</u>
Kitchen Paul Gilberti	603-426-2025	kitchen@cpfgc.com
Land & Buildings Sharon Theobald	978-374-8061 <u>land</u>	landbuilding@cpfgc.com
Lost & Found Rob Lucas	603-365-0624	lost@cpfqc.com
Membership		
Samy Singh	860-834-1883 <u>r</u>	membership@cpfgc.com

Metals Recycling Ron MacLeod	603-382-6671	metals@cpfqc.com
Newsletter		newsletter@cpfgc.com
		<u>Hewsieller@cpigc.com</u>
NRA Recruiting Program Williams	Jram 978-476-9995	nra@cpfgc.com
Open House (Nationa		
Sharon Theobald	978-374-8061	openhouse@cpfgc.com
Pin Shoots		
Brian Whitney	978-346-4311	pins@cpfgc.com
		pins@cpfgc.com
Pistol League, .22 Ri	mfire	
		pistol-lgs@cpfgc.com
Pistol League, Cente	erfire	
	603-362-4829	pistol-lgs@cpfgc.com
Rifle League		
	603-382-6671	<u>rifle-lg@cpfgc.com</u>
Spaghetti Dinners	070 074 0004	1 "'0 (
	978-374-8061	spaghetti@cpfgc.com
Steel Challenge	CO2 400 C000	rogue-steel @cpfgc.com
Scott Kuckier	603-490-6692	rogue-steel @cptgc.com
Steel Plate Shoots	602 524 7422	plates@cpfqc.com
Steel "Practice Plate		<u>prates@cpigc.com</u>
		plates@cpfgc.com
John Carr	iig	3-gun@cpfgc.com
Samy Singh	860-834-1883	3-gun@cpfgc.com
Trap		
John Cannillo	603-479-7120	trap@cpfgc.com
Mike Herchenroder	781-697-0833	trap@cpfqc.com
Robert Hunt	603-548-8378	trap@cpfgc.com
Scott Kuckler	603-490-6892	trap@cpfgc.com
		trap@cpfgc.com
Trap Tournaments &	Leagues	trap-lg@cpfgc.com
	003-479-7120	<u>trap-ig@cpigc.com</u>
Turkey Shoot	603-382-6671	turkey-shoot@cpfgc.com
Monday Night Work		turkey-siloot(wopige.com
Ron MacLend	603-382-6671	work@cpfgc.com
Saturday Work Partic		<u>work@opigo.com</u>
Jim Nishina	603-793-0038	work@cpfgc.com
Webmaster	555 7 55 5555	<u></u>
		admin@cpfgc.com



STAY IN TOUCH WITH YOUR EMPLOYEES

(that's right... they work for YOU.)
Let them know how you feel.
http://www.congress.org/ has links to
the White House, the US Senate, the
US House of Representatives, and all
of your state government
representatives.